



## **USER GUIDE FOR NHS WALES – THE ESSENTIAL GUIDE TO MOUTH CANCER**



Website: https://learning.wale <u>s.nhs.uk</u>

Contact us on: <u>Elearning@wales.nhs</u> <u>.uk</u> Or call 01443 848636

**Cours** 

How to Access Courses

**Completing the Assessment** 

How to Print/Save Certificate

**Organisational e-Learning Contacts** 

**Points to Remember** 

**IT Requirements** 

**Accessibility** 

**Keyboard Shortcuts to Temporarily Change Font Sizes** 

**Additional Changes** 

#### **Getting Started – How to Login**

NHS Wales staff cannot self register for an account with their NHS email address.

If you already have an existing e-learning account, please login using your username (ESR staff number) and password and proceed to the courses section (page 5).

GIO Pormerianti Colonyanamenan Net Stand Service Parmenting	Q
If you are working within an NHS Wales Health board/Trust - please use this section to access the e-learning.	If you are working within other organisations in Wales, e.g. University, GP surgery or Local Authority use this section to self register.
Username	Please note if you have an <b>@wales.nhs.uk</b> email address, you cannot self register - sack here to complete the form and return to elearningsupport@wales.nhs.uk.

# If you do not have a login - NHSWales staff should follow the instructions on the left of the screen:

GIG Constanting	
d year working within an Mot. Hoads than O'Trivit - phone and this service a straig the 6 horizong.	fl yns art wolfing witten ofter organisations in Wales, n.g. University, GP surgery or Local Authority oer fen section to or register.
Unormanie Noar name is yner fanglwyer fanglwer - this can be fanwil it the top left famil on ar strytwr pandle.	Persenters Pyra base an <b>enviro.the ad</b> envirolence, par cannot self reptor - 50 here to consiste the ferm and net exempting approximations.
Parameters Assessed are set inside by size employing UB fluid. If you have not been abroad. This is a laber Gadis, please contact your lawring (thus also best there), so you have gained access to the eleaning size pure to be proceeded to design your parameter is another is not sense. Progettee pure commande to parameter? There cannot may also guest access	<ol> <li>Fill out the face Account from with your details.</li> <li>An email will be interventionly, sent to plus email address this may go to your justs email loss:</li> <li>Read your email, and bits of the web loss its obtains.</li> <li>Your account while contrave and your while high int.</li> <li>You account while contrave you went to participate in.</li> <li>Provision and participate for an "emailment lays" - one the one fact is bond on high period usersame and personal usersame and personal too make the fact outputs. From now on your will advress the fact outputs and access any outputs of your personal usersame and personal toos.</li> <li>You controls actess the fact outputs. From now on you will advress to other your personal usersame and personal toost form on the pagetto lay it and access any outputs personal.</li> </ol>
ig a spec	

If you have forgotten any of your details, please click the 'Forgotten your username or password?' link and follow the instructions. Any further issues, contact our helpdesk <u>elearning@wales.nhs.uk</u> or call 01443 848636

### **How to Access Courses**

You can use search facility and type in cancer here:



Or

Select **`NHS Wales'** icon from the menu on the Home Page



The course categories are displayed, now select the category below:

NinG Walks	
Go	
Contactor Balantina	* Colupse al
Customer Relations	
Health and Safety (Statutory & Mandatory)	
include and safety (contactly a manufactory)	
Induction	
Medical Equipment	
Occupational Knowledge and Skills	
Personal Development	
	Course categories:
MHS Wales / Occupational Knowledge and Skills	Course categories:
NH5 Wales / Occupational Knowledge and Skills	Course categories:
NHS Wales / Occupational Knowledge and Skills	Course categories:
NHS Wales / Occupational Knowledge and Skills	
NHS Wales / Occupational Knowledge and Skills	Course categories:
	60
New all subcategories	
New all subcategories	60
New all subcategories EX: The Experimal Guide no Mouth Cencer (Weaver send) of	60
Anno all subcategories	60
NHS Wales / Occupational Knowledge and Skills  New all subcategories	60

You will be required to select an enrolment key to access the e-learning modules.

#### Please note down the enrolment key for your organisation.

Use the scroll bars to scroll up and down the page and view full list of enrolment keys or turn to the last page of this guide where they are listed. If you are unable to find your enrolment key, you will need to contact your Local Learning & Development team.

Below the list of the enrolment keys on the same page, you will find the list of e-learning modules available.

In order to access the e-learning course, select the module name and the system will ask you for your organisations Enrolment Key.

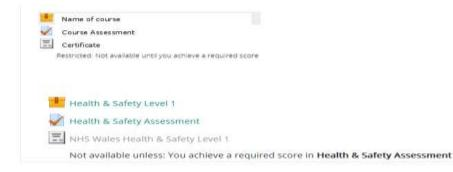
	Colarge categories:	
NHS Wales / Post Graduate Health Care and Medica	Contract of the State of the St	eg. Click on the module name, and then enter your enrolment key.
P Diabetes eLearning Modules	support health care profession understanding of diabetes, as a facilitate good care. While even covered by this range of modul essential that high-pairty, inde	is are to promote endence of good practice, als in their management and well as offer educational resources to the ducation is available on the topact les. NHS Wales and PCDS feit it was spendent education was provided free of to healthcare professionals and the bodies
- Self enrolment (St	udent)	
Enrolment key		🛅 Unmask

The target audience and learning outcomes will be displayed for each elearning module. Scroll down the page to enter your enrolment key then select 'enrol me'

## **Please Note:** the enrolment keys are very case sensitive. Please ensure you type in correctly; DO NOT copy/cut and paste.

#### **Course Format**

The majority of course consist of three elements as illustrated in this Health & Safety course example.





This icon represents the e-learning content. Select the icon; wait for the package to load and progress through the e-learning as directed.



This icon represents the assessment element. Select icon to proceed to the



This icon represents the Certificate. This provides the learner with an option to generate a certificate for their records. This option is subject to the learner achieving the required pass mark which will be displayed in the course information

#### **Completing the Assessment**

After completing the e-learning course you will be required to undertake the assessment.

Click 💷 to access the assessment questions.

Guidance on how to answer the questions will be provided, for example, select only one answer, choose from the list provided etc.

Once you have completed the assessment by answering all questions, you should recheck your answers before submitting. You will be alerted to any questions that have not been attempted. You will also be reminded that you will not be able to change your answers once you submit. When you think you have answered all questions to the best of your knowledge select, 'Submit all and finish'



#### Unsuccessful attempts

If you have not met the minimum assessment score within 3 attempts, the account for the course being undertaken will be locked. Should this happen, please notify your line manager or organisational contact, details of which are available under the **'Help'** tab at the top of the homepage.

#### How to Print/Save the Certificate

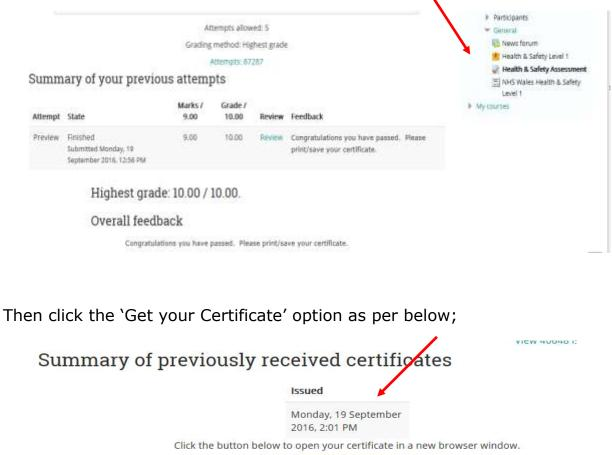
Once you have completed and passed your assessment, select the 'Finish Review' option as highlighted below:

Start	ed on Mor	iday, 19 September 2016, 12:50 PM	🚍 Quiz navigation
	State Finit	hed	
Complet	ed on Mor	day, 19 September 2016, 12:56 PM	1 2 3 4 5 6
Time	taken 5 mi	ns 8 secs	
	Marks 9.00		7 8 9
		0 out of 10.00 (100%)	
Fee	dback Con	gratulations you have passed. Please print/save your certificate.	Show one page at a time Envish ray or
Questico 1	Which on	e of these is not part of the 6 pack of regulations?	Start a new preview
Wark 1.00 sut of	Select on		
1.00	F a.Co	strol Of Substances Hazardous to Health Regulations 2002 🧹 Correct	
P Registerron	C D.Per	sonal Protective Equipment Regulations 2002	📥 Navigation 🕀 🕮
D Tate Guession	C C.Ma	nual Handling Operations Regulations 1992	
	C d.Dis	play Screen Equipment Regulations 1992	Home

_	
	_
	_

The following screen will appear confirming your pass mark.

#### Click on the certificate icon on the right hand side



Get your certificate

The system will then generate you a certificate in a PDF. Format in which you can then either Print or Save on your file.

CERTIFICATE of ACHIEVEMENT
This is to certify that
Donna Harris
has completed the course
Fire Safety
April 29, 2016
CYMRU
SbsJKQzIyk

Please note: If the Save/Print option is not available when the certificate is generated, please use the keyboard shortcut keys as below

Shift+Ctrl+S	to Save
Ctril+P	to Print

#### **Information**

- 1. If you experience any problems viewing images, distorted pages or requiring any software updates please contact your local IT support.
- 2. Enrolment keys are published on the site and do not need to be requested.

#### IT Requirements

Your machine or device will require 3 specific packages to complete all elearning modules. Please ensure you have the following packages;

- Internet Explorer 8
- Flash Player [Version 10]
- Silverlight [Minimum Version 4]

Most modern day computers will have these already installed. Any problems with the 3 packages, you will need to contact your local IT department.

#### **Accessibility**

To make web pages easier to see, you can change the font type and size, and the foreground and background colours that are used to display web pages. You can also specify the colour used for links in web pages, and override colours used on web pages.

#### Keyboard Shortcuts to Temporarily Change Font Sizes

Press and hold **Ctrl** button (bottom left) and **+** symbol (top right) to **increase** font size.

Press and hold **Ctrl** button (bottom left) and - symbol (top right) to **decrease** font size.

#### **Additional Changes**

To make these changes, select **Internet Options** from the **Tools** menu in Internet Explorer 8 (top right of screen):



#### For other versions of Internet Explorer click here

**Note**: If this does not work it could be because your computer settings cannot be changed due to local IT policies - contact your local IT support for further help.

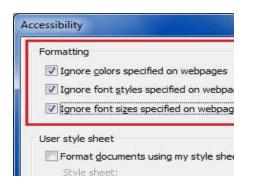
Seneral	Security	Privacy	Content	Connections	Programs	Advance
Home pa	ge					
	To crea	ate home p	age tabs	, type each add	lress on its o	own line.
	http:	//www.mic	crosoft.c	om/enable		*
	142					-
		Use <u>c</u> uri	rent	Use de <u>f</u> ault	Use	blank
Browsing	history					
-		eb form info		tory, cookies, s	aveu passw	or da <sub>r</sub>
	Del	ete browsin	na history	/ on exit		
	🔲 Del	ete bro <u>w</u> sir	ng history	v on exit		tings
Search				<b></b>	<u>S</u> et	tings
Search		ete bro <u>w</u> sir e search de		<b></b>		tings
Search				<b></b>		
P	Chang	e search de	efaults.	<b></b>		
Tabs	Chang Chang tabs.	e search de	efaults.	Delete		tings
Tabs — Appeara	Chang Chang tabs,	e search de e how webp	efaults. pages ar	Delete	Set	tings
Tabs — Appeara	Chang Chang tabs.	e search de	efaults. pages ar	Delete	Set	tings

Then, select one of the buttons at the bottom of the dialog box:

- **Fonts**—to change the font type and size used on webpages.
- **Colours**—to change the font colours used on webpages.
- Accessibility—to make Internet Explorer ignore colors, font styles and font sizes used on webpages, or to format webpages using your own stylesheet.

The fonts you select he documents that do not		
documents that do not	nave a	speaneu t
Language script:	n based	
Equidende periori	TDasea	
Webpage font:		Plain text
SimSun-ExtB		Batango
Snap ITC	1.515	Consola
Stencil		Courier
		DFKai-SE
Sylfaen		Di Kui Di
Sylfaen Tahoma	cin.	DotumC

Colors		
🔽 Use <u>h</u> o	ver color	
Colors	Use Windo	ws col
	<u>T</u> ext:	
	Background:	
	Visited:	8
	Unvisited:	
	Hover:	



**Note**: If this does not work it could be because your computer settings cannot be changed due to local IT policies - contact your local IT support for further help.

### Enrolment Keys for NHS Wales

groupname	enrolmentkey
ABMU Health Board	Arbt4n!
Aneurin Bevan Health Board	Abm65v!
BCU Health Board	Cn7sk2!
Cardiff and Vale UHB	Cv36eb!
Cwm Taf Health Board	Cty9hs!
Hywel Dda Health Board	Hbrc35!
Hywel Dda Health Board 2	Hywel87!
Powys Teaching Health Board Public Health Wales NHS	Pthb45!
Trust	Phvs45!
Velindre NHS Trust	VelHS1!
WAST	w25rtx!
NWSSP -Shared Services	Nwssp1!
NWIS	Nw28ex!
WBS	Wb67kg!

ABMU Primary Care	ABmPC65%
Abhb Primary Care	ABHBPC95%
BCU Primary Care	BCUPC85%
C&V Primary Care	C&VPC85%
CT Primary Care	CTPC85%
HD PC	HDPC95%
Powys PC	POWYSPC85%
PHW PC	PHWPC85%
Velindre PC care	VELINDREPC85%

Please note enrolment keys are case sensitive and must be typed in (not copy/paste)